


ISOTECCOPPO

TILE-SHAPED ISOTHERMAL PANEL



2 REDE MODERNA ISOTECCOPPO

Isoteccoppo



Tile-shaped isothermal panel with high-density polyurethane insulation (55 kg/m³) and aluminum foil on the inside..

The Isoteccoppo Panel is a solution for residential and industrial roofs with a Lusa tile finish.

Designed and created for use on new roofs as well as for rehabilitating and upgrading existing roofs.

Thermal and acuostic advantages provide comfort and well-being where the Isoteccoppo Panel is used.

The materials used in its composition

result in a lightweight solution. This feature allows for easy assembly and handling in places with limited accessibility without the need for lifting equipment.



Thermal control

High-density polyurethane insulation and aluminum foil.



Non-condensing roofs

No need for pre-insulation.



Acoustic control

Soundproofing for new and existing roofs. Noise reduction during precipitation.



Fire Reaction Class D s₃ d₀

According to EC fire performance regulations (EN 13501-1:2007+A1:2009).



Easy to assemble

Easy handling thanks to the panels' low weight.

Geometric and mass characteristics of composite sheets

Profile Ceramic tile format 2,0 m a 13,50 m Length Overall width 1065 mm Useful width 1000 mm 25 mm **Thickness** 5,6 kg/m² Mass per unit area

Thermal conductivity, aged value, $\lambda_a(\lambda_{13(23/50)})$ _{90/90}) (EN 12667; EN 13165)

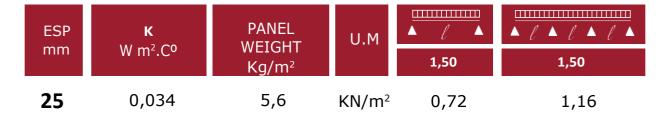
0,034 W(/m.ºC

Classification of reaction to fire performance

Outside fire $D-s_3,d_0$ With embossed aluminum coating on the inside

Fire inside With embossed aluminum $D-s_3,d_0$ coating on the inside

Technical features



4 REDE MODERNA ISOTECCOPPO

Isoteccoppo





PACKAGING Quantity: max. 20 panels per package



CONTAINERIZED CARGO

Quantity 20': 750m² Quantity 40': 1500m²




CARGO IN A COMMERCIAL VEHICLE

Easy loading in small sizes.



TRUCK CARGO Quantity: 1600 m²



Composition

- 1. Sheet metal with lacquered finish.
- 2. Polyurethane insulation CLASS B2.
- 3. Aluminum foil.

Finishes

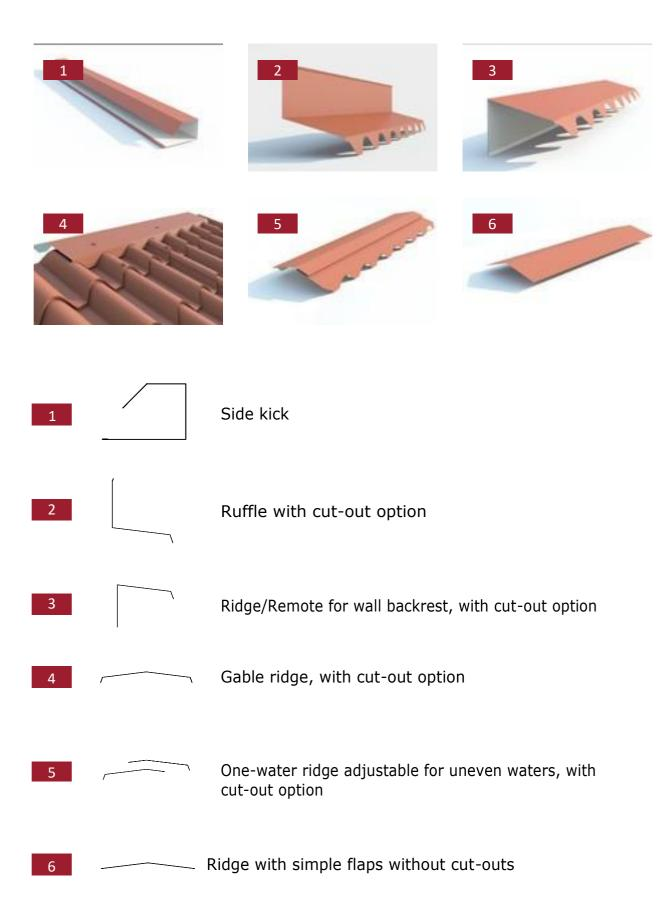
Sheet metal with lacquered finish in Dark Red colors - RAL 3009 Clay - RAL 8004

Other finishes on request.

Measures

2100mm, 2450mm, 2800mm, 3150mm, 3500mm, 3850mm, 4200mm, 4550mm, 4900mm

Finishing profiles and trim - ISOTECCOPPO



Application and Fixings - ISOTECCOPPO



